

SUPPORTING DOCUMENT: 2.6.3

Annual Report highlighting the pass percentage of Students during last five years



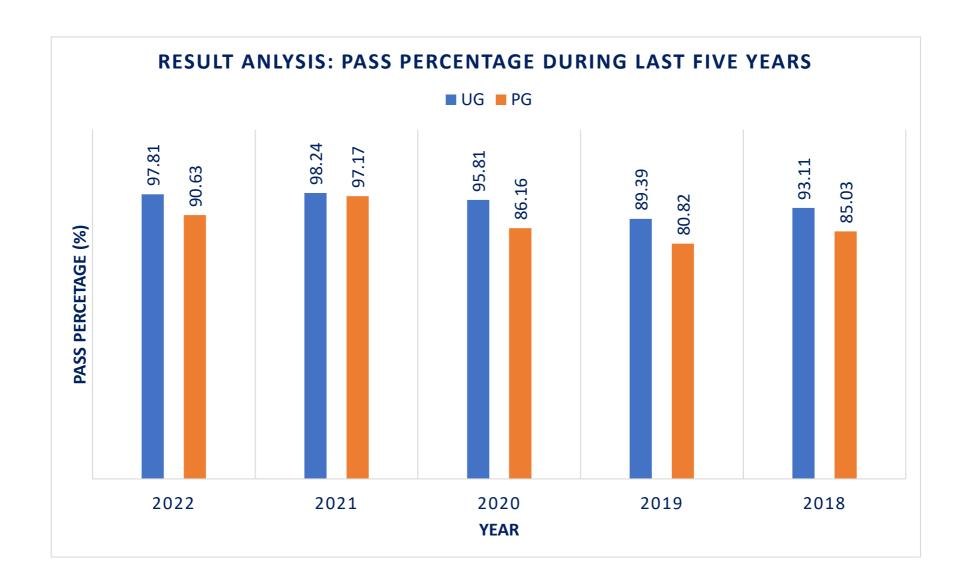
2.6.3: Annual Report highlighting the pass percentage of Students during last five years

INDEX

S. No.	Description	Page No.
1.	Results Published by University	3
2.	Result Analysis Year-wise	4-9
3.	Details of University Toppers Year-wise	10-18
4.	Details of Toppers Department-wise	19-35

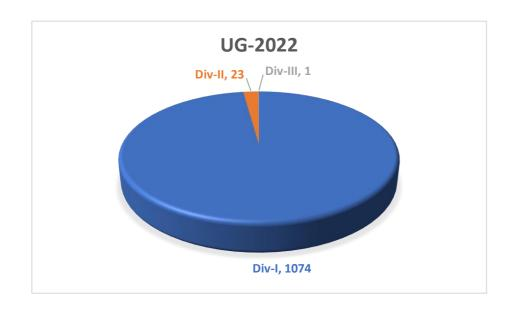
Link to Results Published by University: https://hinducollege.ac.in/acd-result.aspx

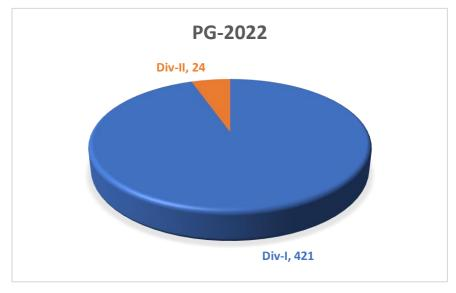
Academic Year	Document Link
UG 2021-2022	https://hinducollege.ac.in/download/Results/UG%202022.pdf
PG 2021-2022	https://hinducollege.ac.in/download/Results/PG%202022.pdf
UG 2020-2021	https://hinducollege.ac.in/download/Results/UG%202021.pdf
PG 2020-2021	https://hinducollege.ac.in/download/Results/PG%202021.pdf
UG 2019-2020	https://hinducollege.ac.in/download/Results/UG%202020.pdf
PG 2019-2020	https://hinducollege.ac.in/download/Results/PG%202020.pdf
UG 2018-2019	https://hinducollege.ac.in/download/Results/UG_2019.pdf
PG 2018-2019	https://hinducollege.ac.in/download/Results/PG%202019.pdf
UG 2017-2018	https://hinducollege.ac.in/download/Results/UG%202018.pdf
PG 2017-2018	https://hinducollege.ac.in/download/Results/PG%202018.pdf



Hindu College has always strived for excellence. As always, we had good examination results this year. At the Under-Graduate level, out of 1131 students who took the various final University Examinations, 1098 were successful, giving a pass percentage of 93.08. 1074 or 97.81% were placed in the First Division, 23 or 2.09% obtained Second Division and 1 or 0.09% got Third Division. At the Postgraduate level, out of 491 students who took various final University Examinations, 445 were successful, giving a pass percentage of 90.63 Out of these 421 or 94.60% were placed in first Division, 24 or 5.39 obtained second division and no third division.

Course	No. of Students Appeared in Exams.	No. of Students Passed	Pass Percentage
UG	1131	1098	97.81
PG	491	445	90.63

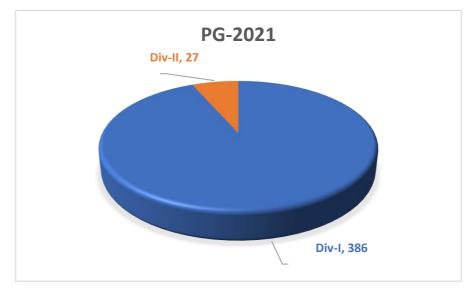




As always, we had good examination results this year. At the Under-Graduate level, out of 1199 students who took the various final University Examinations, 1178 were successful, giving a pass percentage of 98.24. 1094 or 92.86% were placed in the First Division, 79 or 6.70% obtained Second Division and 5 or 0.42% got Third Division. At the Postgraduate level, out of 425 students who took various final University Examinations, 413 were successful, giving a pass percentage of 97.17 Out of these 386 or 93.462% were placed in first Division, 27 or 6.537 obtained second division and no third division.

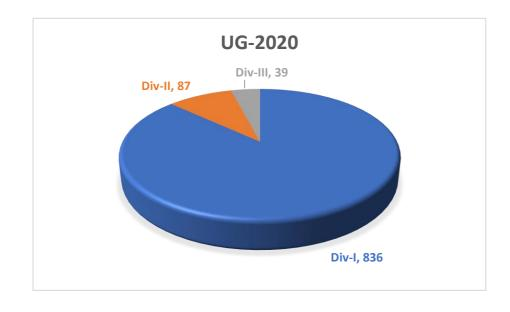
Course	No. of Students Appeared in Exams.	No. of Students Passed	Pass Percentage
UG	1199	1178	98.24
PG	425	413	97.17

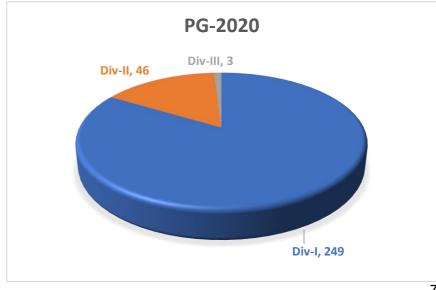




Hindu College has always striven for excellence. As always, we had good examinations results this year. At the Under-Graduate level, out of 1004 students who took the various final University Examinations, 962 were successful, giving a pass percentage of 95.81%. 836 or 86.90% were placed in the First Division, 87 or 9.04% obtained Second Division and 39 or 4.05% got Third Division. At the Post Graduation level, out of 338 students who took various final University Examinations, 298 were successful, giving a pass percentage of 88.16%. Out of these 249 or 83.55% were placed in First Division, 46 or 15.43% obtained Second Division and 3 or 1.00% got Third Division.

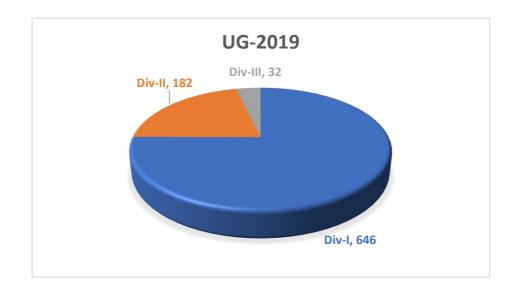
Course	No. of Students Appeared in Exams.	No. of Students Passed	Pass Percentage
UG	1004	962	95.81
PG	338	298	86.16

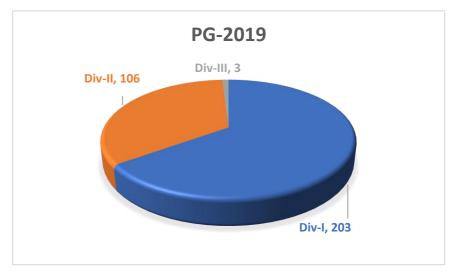




Hindu College has always striven for excellence. As always, we had good examinations results this year. At the Under-Graduate level, out of 962 students who took the various final University Examinations, 860 were successful, giving pass percentage of 89.39%. 646 or 75.11% were placed in First Division, 182 or 21.16% obtained Second Division, and 32 or 3.72% got a Third Division. At the Post–Graduation level, out of 389 students who took various final University Examinations, 312 were successful, giving a pass percentage of 80.82%. Out of these, 203 or 65.06% were placed in First Division, 106 or 33.97% obtained Second Division and 3 or 0.96% got Third Division.

Course	No. of Students Appeared in Exams.	No. of Students Passed	Pass Percentage
UG	962	860	89.39
PG	389	312	80.82





As always, we had good examinations results this year. At the Under-Graduate level, out of 872 students who took the various final University Examinations, 812 were successful, giving pass percentage 93.11%. 655 or 80.66% were placed in First Division, 141 or 17.36% obtained Second Division and only 16 or 1.97% got a Third Division. At the Post–Graduation level, out of 421 students who took various final University Examinations 358 were successful, giving a pass percentage of 85.03%. Out of these 257 or 71.78% were placed in First Division, 98 or 27.37% obtained Second Division and only 3 or 0.83% got Third Division.

Course	No. of Students Appeared in Exams.	No. of Students Passed	Pass Percentage
UG	872	812	93.11
PG	421	358	85.03





The following final year students got First Position in Delhi University Examination held in May/June, 2022.

Harshaa
 Yuvika Yadav
 Harshaa
 Hons.) Physics
 Hons.) Statistics

3. Kanithi VPS Achari B.A. (Hons.) Karnatak Music

4. Adithi Anand M.A. Political Science

Kamal Kant Upadhaya
 Muskan Bakhshi
 Jyoti Kumari
 Junaid Khan
 M.A. History
 M.A. History

9. Abhishek Master of Operational Research

10. Mansi Jaiswal
11. Rohal Bahl
12. Srishti Chopra
13. M.Sc. Statistics
14. M.Sc. Zoology
15. Mathematics
16. M.Sc. Mathematics

The following final year students got Second Position in Delhi University Examination held in May/June, 2022.

Manasvi Chaturvedi
 Rajat Sharma
 Jeevesh Awasthi
 B.Sc. (Hons.) Botany
 Hons. (Hons.) Zoology
 Jeevesh Awasthi

4. Sarvesh Kumar M.A. Hindi

5. Tanya Chaudhary M.A. Political Science

6. Avishri Master of Operational Research

7. Rashmi Chindalia
8. Chahat
M.Sc. Statistics
M.Sc. Mathematics

9. Sanjana Taneja M.Sc. Physics

The following final year students got Third Position in Delhi University Examination held in May/June, 2022.

1.	Raj Sahu	B.A. (Hons.) History
2.	Sanjay Gupta	B.A. (Hons.) Sanskrit
3.	Nayana Sarma	B.A. (Hons.) Sociology

Ajay Mishra
 Alphy Thomas
 Alphy Thomas
 B.A. (Hons.) Hindustani Music
 B.A. (Hons.) Karnatak Music

6. Kirti Garg B.Sc. Physical Sciences

7. Arpita Lakhera M.A. Hindi8. Kanhaiya Verma M.A. Hindi

9. Poulami
10. Bhumidatta Mishra
11. Rimpa Kar
12. Preeti Devi
M.A. Philosophy
M.A. Sanskrit
M.Sc. Chemistry
M.Sc. Mathematics

The following final year students got First Position in Delhi University Examination held in June/July, 2021.

1. Ankush Kumar B.A (Hons.) Percussion Music

2. Sourabh Verma B.A (Hons.) History

Ramanpreet Kaur
 Goda Venkata Adithya Tarun
 B.Sc. (Hons.) Mathematics
 God. (Hons.) Statistics

Shreya Solanki
 Anjana M Nair
 Monika Kumari Mishra
 Prabhleen Kaur
 Divya Bansal
 Jatin Sethi
 M.Sc. Zoology
 M.Sc. Statistics
 M.Sc. Statistics

11. Atrijit Das Master of Operational Research

12. Vasu Malhotra13. Tejas AgnihotriM.Sc. ChemistryM.Sc. Mathematics

The following final year students got Second Position in Delhi University Examination held in June/July, 2021.

1. Savi B.Sc. (Hons.) Chemistry

Saurav Kumar Jha
 Kashika Agarwal
 Sonal
 B.A. (Hons.) Percussion Music
 B.Sc. (Hons.) Mathematics
 B.Sc. Physical Science

5. Guruvinder Kaur6. Nikita Bhatter8.Sc. (Hons.) ZoologyM.Sc. Statistics

7. Rupal Jain8. KankshaM.Sc. ChemistryM.Sc. Mathematics

The following final year students got Third Position in Delhi University Examination held in June/July, 2021.

1.	Kishan Kumar Rai	B.A. (Hons.) Percussion Music
1.	ixidiiaii ixaiiiai ixai	D.71. (110115.71 C1CU551011 111U51C

2.	Chetan Pandey	B.Sc. (Hons.) Botany
3.	Muskan Gupta	B.Sc. (Hons.) Botany

Shashwat Anand
 Debraj Pal
 Ishita Saini
 Arnav Nag
 B.A. (Hons.) Economics
 B.Sc. (Hons.) Statistics
 B.Sc. (Hons.) Statistics
 B.Sc. Physical Science

Sumana Mandal M.A. History
 Niharika Tripathi M.A. History
 Gyan Prakash Mishra M.A Hindi
 Shantnu Kumar M.Sc. Zoology
 Shruti Bansal M.Sc. Statistics

13. Esha Jain M.Sc. Mathematics

14. Pragya Nalwa M.Sc. Botany

The following final year students got First Position in Delhi University Examination held in May/June 2020.

Apurva Singh
 Chahat
 Aditi Gupta
 B.Sc. (Hons.) Botany
 Mathematics
 M.A. Political Science

Aman M.Sc. Botany
 Divya Janjua M.Sc Zoology
 Harmeet Kaur M.Sc. Statistics

The following final year students got Second Position in Delhi University Examination held in May/June 2020.

1. Bhhavya Kapoor B.A.(Hons.) Political Science

Bhumidatta Mishra
 Priyansh Jaswal
 Srishti Chopra
 Vanisha
 Sudiksha Boora
 Nazrah Altaf
 B.A.(Hons.) Sanskrit
 B.Sc..(Hons.) Physics
 B.Sc..(Hons.) Mathematics
 B.Sc.(Hons.) Statistics
 B.Sc Physical Science
 M.A. Political Science

8. Pradip Chaturvedi M.A. Hindi 9. Pooja M.Sc. Botany 10. Shivani Batra M.Sc. Zoology

11. Hiba Ghazal Rahmani M.Sc. Operational Research

The following final year students got Third Position in Delhi University Examination held in May/June 2020.

Nakul Malhotra
 Rishav Kaushal
 Auroni Deep
 B.A. (Hons.) Music
 B.Sc.(Hons.) Chemistry
 B.Sc.(Hons.) Zoology

4. Smridhi Chadha M.A. History

5. Satakshi Malviya M.A. Political Science

6. Rakshit Verma M.Sc. Operational Research

The following final year students got First Position in Delhi University Examination held in May-June 2019.

1.	Rahul Kasaudhan	B.A.(Hons.) Hindi
2.	Sushant Roy	B.A.(Hons) Sanskrit
3.	Manu Goswami	B.A.(Hons) Music
4.	Hritika Gupta	B.Sc. (Hons) Statistics
5.	Avinash Banerji	M.A. (F) Hindi
6.	Kritika Bhardwaj	M.A. (Final) History
7.	Kuldeep Kumar	M.A. (Final) Sanskrit
8.	Nikita Bhateja	M.Sc. (Final) Statistics

The following final year students got Second Position in Delhi University Examination held in May-June 2019:

1.	Nikita Kumari	B.A. (H) Sanskrit
2.	Pragya Nalwa	B.Sc.(H) Botany
3.	Sehal Jain	M.A. (Final) Political Science
4.	Swetow Tyagi	M.Sc. (Final) Physics
5.	Jaskiran Kaur	M.Sc. (Final) Chemistry
6.	Akansha Jain	M.Sc. (Final) Mathematics
7.	Tamanna Yadav	M.Sc. (Final) Statistics
8.	Bhavika Das	M.Sc. (Final) Operational Research

The following final year students got Third Position in Delhi University Examination held in May-June 2019:

Abhishek Kumar Mishra
 Abhinav Atreya
 Abhinav Atreya
 Namrata
 Mansimar Singh
 Sonia Mehra
 Sanjana
 Anushaka Kaushik
 B.A.(H) Hindi
 B.A.(H) Sociology
 B.Sc. (H) Zoology
 B.Sc. (H) Mathematics
 Mathematics
 M.A. (F) Philosophy
 Chemistry

9. Nitya Pahuja M.Sc. (F) Operational Research

M.Sc. (F) Botany

8. Shivani Jindal

The following final year students got First Position in Delhi University Examination held in May/June, 2018.

Mr. Pradip Chaturvedi
 Mr. Sourav Kumar
 B. A. (Hons.) Hindi
 B.A. (Hons.) Music

Mr. Nitesh Kumar Kansara
 Mr. Ajay
 B. Sc. (Hons.) Statistics
 B. Sc. Physical Science

5. Mr. Sahil Kairo M.A. Hindi

6. Ms. Bhanu Batra M. Sc. Statistics

7. Ms. S. Sudha M. Sc. Zoology

The following final year students got Second Position in Delhi University Examination held in May/June, 2018.

Mr. Arul Seth
 Mr. Siddharth Verma
 B.A. (Hons.) Music
 B. Sc. (Hons.) Botany

3. Ms. Richa Narang M. Sc. Statistics

The following final year students got Third Position in Delhi University Examination held in May/June, 2018.

1. Ms. Anshula Upadhayay B.A. (Hons.) English

Ms. Nimisha Savapandit
 Ms. Divya Janjua
 B. A. (Hons.) Sociology
 Ms. Civya Janjua
 Ms. Sc. (Hons.) Zoology

4. Mr. Kadir Hussain M.A. Hindi

5. Ms. Aradhana Gupta M. A. Philosophy

6. Ms. Bhawna Garg M. Sc. Statistics

Details of Toppers-B.A. (Hons) and B.A. Programme

	B.A. (HONS.)	ENGLISH						
S. No.	Topper students	% of total marks obtained in accumulating marks of Year I, II & III examinations						
	Topper students	2019-22	2018-21	2017-20	2016-19	2015-18		
1	1 st topper	79.33	77.03	76.00	76.00	76.76		
2	2 nd topper	78.82	75.74	73.56	74.20	74.39		
3	3 rd topper	78.57	74.46	73.44	72.41	73.06		
4	4 th topper	76.13	73.69	71.90	69.83	69.83		
5	5 th topper	75.49	73.44	69.20	68.69	68.69		

	B.A. (HONS.)	ECONOMICS							
S. No.	Topper students	% of total ma	% of total marks obtained in accumulating marks of Year I, II & III examinations						
		2019-22	2018-21	2017-20	2016-19	2015-18			
1	1 st topper	91.28	91.53	89.35	89.09	87.30			
2	2 nd topper	88.20	91.15	88.32	88.97	87.17			
3	3 rd topper	87.81	89.86	86.53	88.58	84.99			
4	4 th topper	87.69	88.71	86.27	88.45	83.57			
5	5 th topper	86.66	88.58	85.37	86.15	81.52			

	B.A. (HONS.)	HISTORY						
S. No.	Topper students	% of total marks obtained in accumulating marks of Year I, II & III examinations						
		2019-22	2018-21	2017-20	2016-19	2015-18		
1	1 st topper	78.19	79.21	72.41	71.90	77.16		
2	2 nd topper	77.80	74.72	71.12	71.76	75.61		
3	3 rd topper	76.65	74.58	70.22	71.12	74.58		
4	4 th topper	76.51	73.95	70.22	70.48	73.95		
5	5 th topper	76.13	72.53	69.97	69.45	73.56		

	B.A.(HONS.)	POLITICAL SCIENCE						
S. No.	Topper students	% of total marks obtained in accumulating marks of Year I, II & III examinations						
	**	2019-22	2018-21	2017-20	2016-19	2015-18		
1	1 st topper	78.82	79.59	77.54	73.95	74.97		
2	2 nd topper	77.42	78.82	75.49	72.15	73.82		
3	3 rd topper	77.03	78.44	75.10	71.51	73.30		
4	4 th topper	76.90	78.05	75.10	70.22	73.05		
5	5 th topper	76.65	77.42	73.56	70.09	72.41		

	B.A.(HONS.)	PHILOSOPHY								
S. No.	Topper students	% of to	% of total marks obtained in accumulating marks of Year I, II & III examinations							
		2019-22	2018-21	2017-20	2016-19	2015-18				
1	1 st topper	80.10	78.19	77.03	75.10	72.79				
2	2 nd topper	79.47	76.39	73.69	74.84	72.67				
3	3 rd topper	78.82	75.35	72.28	74.72	68.55				
4	4 th topper	77.93	74.58	71.51	73.69	67.78				
5	5 th topper	77.16	74.33	71.12	72.79	67.27				

	B.A. (HONS.)	HINDI							
S. No.	Topper students	% of total n	% of total marks obtained in accumulating marks of Year I, II & III examinations						
		2019-22	2018-21	2017-20	2016-19	2015-18			
1	1 st topper	80.88	83.06	81.01	82.94	80.62			
2	2 nd topper	79.85	80.88	80.36	82.03	79.59			
3	3 rd topper	79.72	80.75	78.95	78.82	76.13			
4	4 th topper	79.33	80.62	76.65	78.05	75.34			
5	5 th topper	79.08	79.85	76.39	76.51	74.97			

	B.A. (HONS.)	SOCIOLOGY						
S. No.	Topper students	% of total marks obtained in accumulating marks of Year I, II & III examinations						
	Topper students	2019-22	2018-21	2017-20	2016-19	2015-18		
1	1 st topper	74.97	73.44	70.35	71.38	73.44		
2	2 nd topper	74.84	71.90	70.22	70.60	70.60		
3	3 rd topper	74.20	71.76	67.27	70.22	69.32		
4	4 th topper	73.44	71.64	67.15	69.07	68.04		
5	5 th topper	72.92	71.38	67.01	68.55	67.15		

	B.A. (HONS.)	% of total marks obtained in accumulating marks of Year I, II & III examinations						
S. No.	Topper students							
		2019-22	2018-21	2017-20	2016-19	2015-18		
1	1 st topper	90.64	89.99	86.66	85.76	85.37		
2	2 nd topper	89.22	83.19	80.62	84.60	78.19		
3	3 rd topper	88.83	82.55	76.77	81.78	76.51		
4	4 th topper	87.17	81.78	76.51	80.88	75.87		
5	5 th topper	86.92	81.52	75.23	80.24	74.97		

	B.A.	B.A. PROGRAMME						
S. No.	Topper students	% of total marks obtained in accumulating marks of Year I, II & III examinations						
		2019-22	2018-21	2017-20	2016-19	2015-18		
1	1 st topper	80.75	80.17	81.47	77.59	77.59		
2	2 nd topper	80.47	79.31	78.88	77.44	76.86		
3	3 rd topper	79.46	77.15	78.16	76.00	76.29		
4	4 th topper	78.88	76.00	77.44	74.99	75.72		
5	5 th topper	77.87	75.57	77.01	73.84	74.27		

Details of Toppers-B.Com. (Hons)

		B.COM. (HONS) % of total marks obtained in accumulating marks of Year I, II & III examinations						
S. No.	Topper students							
	- oppor soudons	2019-22	2018-21	2017-20	2016-19	2015-18		
1	1 st topper	91.28	90.51	88.32	86.53	85.89		
2	2 nd topper	89.86	90.21	92.87	85.24	85.76		
3	3 rd topper	89.74	89.60	87.04	84.85	81.14		
4	4 th topper	89.35	89.35	86.92	84.60	80.75		
5	5 th topper	89.09	89.22	86.66	84.47	80.49		

Details of Toppers-B.Sc.

	B.Sc. (Hons)	BOTANY % of total marks obtained in accumulating marks of Year I, II & III examinations						
S. No.	Topper students							
	- oppor sometimes	2019-22	2018-21	2017-20	2016-19	2015-18		
1	1 st topper	92.82	92.69	93.84	90.76	88.83		
2	2 nd topper	92.44	92.30	91.28	89.74	88.07		
3	3 rd topper	90.51	91.15	89.74	88.58	87.94		
4	4 th topper	89.86	91.02	89.35	87.04	85.24		
5	5 th topper	89.74	90.25	89.09	86.27	84.99		

	B.Sc. (Hons)	CHEMISTRY							
S. No.	Topper students	% of total 1	% of total marks obtained in accumulating marks of Year I, II & III examinations						
		2019-22	2018-21	2017-20	2016-19	2015-18			
1	1 st topper	93.07	93.20	93.20	91.67	86.66			
2	2 nd topper	92.56	92.18	92.56	90.38	86.15			
3	3 rd topper	92.44	92.05	91.02	90.12	85.24			
4	4 th topper	91.92	91.15	90.51	89.60	84.73			
5	5 th topper	92.05	90.64	88.83	83.83	83.83			

	B.Sc. (Hons)	PHYSICS						
S. No.	Topper students	% of total marks obtained in accumulating marks of Year I, II & III examinations						
		2019-22	2018-21	2017-20	2016-19	2015-18		
1	1 st topper	94.61	93.20	92.82	90.38	87.69		
2	2 nd topper	92.69	91.79	92.05	88.71	87.30		
3	3 rd topper	91.79	91.41	92.05	87.43	86.78		
4	4 th topper	91.41	91.15	91.92	86.40	84.85		
5	5 th topper	90.90	90.76	91.28	84.47	83.83		

	B.Sc. (Hons)	ZOOLOGY					
S. No.	Topper students	% of total marks obtained in accumulating marks of Year I, II & III examinations					
501100		2019-22	2018-21	2017-20	2016-19	2015-18	
1	1 st topper	93.20	93.20	92.05	89.48	87.69	
2	2 nd topper	91.53	91.79	90.64	87.94	86.66	
3	3 rd topper	91.28	90.64	89.99	86.78	86.27	
4	4 th topper	89.48	89.86	89.48	84.73	84.73	
5	5 th topper	88.97	89.74	87.43	83.32	84.22	

	B.Sc. (Hons)	MATHEMATICS						
S. No.	Topper students	% of total marks obtained in accumulating marks of Year I, II & III examinations						
		2019-22	2018-21	2017-20	2016-19	2015-18		
1	1 st topper	94.74	94.49	95.00	93.20	90.76		
2	2 nd topper	93.58	94.23	94.35	92.95	90.38		
3	3 rd topper	92.95	93.72	92.82	91.28	89.60		
4	4 th topper	92.82	93.33	92.30	90.90	88.45		
5	5 th topper	91.67	93.20	91.53	90.64	87.04		

	B.Sc. (Hons)	STATISTICS						
S. No.	Topper students	% of total marks obtained in accumulating marks of Year I, II & III examinations						
202.00		2019-22	2018-21	2017-20	2016-19	2015-18		
1	1 st topper	94.35	94.74	91.79	92.18	91.79		
2	2 nd topper	92.95	93.20	87.04	91.67	85.50		
3	3 rd topper	92.82	92.82	84.85	90.76	84.99		
4	4 th topper	92.56	92.44	83.83	89.22	83.32		
5	5 th topper	92.18	91.92	82.68	87.81	79.98		

	B.Sc.	PHYSICAL SCIENCES						
S. No.	Topper students	% of total marks obtained in accumulating marks of Year I, II & III examinations						
		2019-22	2018-21	2017-20	2016-19	2015-18		
1	1 st topper	93.13	94.28	91.54	89.97	91.84		
2	2 nd topper	92.55	93.41	89.67	85.64	86.36		
3	3 rd topper	92.41	93.27	88.38	84.35	86.08		
4	4 th topper	91.98	92.84	88.24	82.34	85.79		
5	5 th topper	91.54	92.41	86.94	81.76	82.19		

 $\underline{https://exam.du.ac.in/pdf/11012018/11012018} \underline{CGPA.pdf}$

^{*}Percentage = CGPA x 9.5